



Safety. Quality. Reliability.

DINO® TRAILERS

- Trailer mounted XT series
- Working heights 16.0–26.0 m
- Articulated, telescopic boom





Trailer mounted XT series

Standard features in all DINO XT-models:

- Driving system; easy to move at work site (picture I)
- Spacious basket; capacity 215 kg (picture 2)
- Large outrigger plates 280 x 360 mm (picture 3)
- Continuous rotation of the boom; easy and functional
- Stable to tow







Options for all DINO XT-models:

- Cable steering for driving (picture 4)
- Two joystick steering (picture 5)
- Outrigger limit switch indicator (picture 6)
- Petrol or diesel power pack (petrol power pack standard in 210XT and 260XTD)
- Automatic leveling



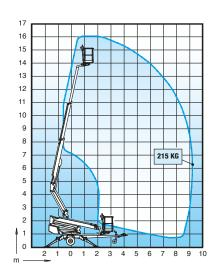




DINO® 160xt

- Maximum outreach with full basket load
- Compact size
- Transport length only 5.99 m
- Total weight less than 2000 kg including engine

Technical data



Max. working height	16.00 m
Max. platform height	14.00 m
Max. outreach	9.10 m
Support width	3.8/4.2 m
Lifting capacity	215 kg
Basket size	0.70 x 1.30 m
Boom rotation	cont.
Basket rotation	90°
Boom control	proport.
Transport length	5.99 m
Transport width	1.80 m
Transport height	2.29 m
Weight	1960 kg
Driving system	std
AC-socket	std
in the basket x 2	
Electro motor	std
Petrol power pack	opt.
Diesel power pack	opt.
Gradeability	25%

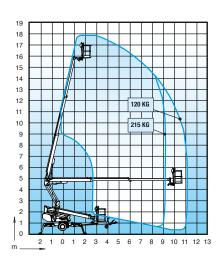


XT SERIES

DINO® 180хт и

- Spider outriggers; great leveling capability in slopy terrain
- Large outreach II.2 m
- 180° hydraulic basket rotation
- Safe and easy to operate

Technical data



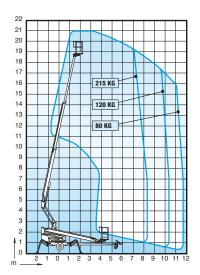
Max. working height 18.00 m Max. platform height 16.00 m 11.20 m Max. outreach Support width 3.9/4.3 m Lifting capacity 215 kg Basket size 0.70 x 1.30 m Boom rotation cont. Basket rotation 180° Boom control proport. 6.70 m Transport length Transport width 1.95 m 2.29 m Transport height Weight 2300 kg Driving system std AC-socket in the basket x 2 std Electro motor std Petrol power pack opt. Diesel power pack opt. Gradeability 25%




DINO® 210xT

- Spider outriggers; great leveling capability in slopy terrain
- Honda engine as standard
- Articulating and telescopic boom structure; large outreach

Technical data



Max. working height	21.00 m
Max. platform height	19.00 m
Max. outreach	11.70 m
Support width	3.9/4.3 m
Lifting capacity	215 kg
Basket size	0.70 x1.30 m
Boom rotation	cont.
Basket rotation	90°
Boom control	proport.
Transport length	7.80 m
Transport width	1.93 m
Transport height	2.29 m
Weight	2465 kg
Driving system	std
AC-socket	std
in the basket x 2	
Electro motor	std
Petrol power pack	std
Diesel power pack	opt.
Gradeability	25%

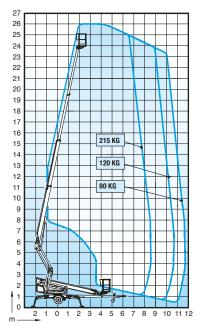


XT SERIES


DINO[®] 260xtd

- Driving, operation of outriggers and boom movements from the basket
- Automatic leveling as standard
- Honda engine as standard

Technical data



Max. working height	26.00 m
Max. platform height	24.00 m
Max. outreach	11.70 m
Support width	4.40/4.85 m
Lifting capacity	215 kg
Basket size	0.70 x 1.30 m
Boom rotation	cont.
Basket rotation	90°
Boom control	proport.
Transport length	8.11 m
Transport width	2.05 m
Transport height	2.43 m
Weight	3495 kg
Driving system	std
AC-socket	std
in the basket x 2	
Electro motor	std
Petrol power pack	std
Diesel power pack	opt.
Gradeability	25%
Drive from the basket	std



Trust us to reach higher.



Technical specifications are subject to change without prior notice.